ALEXO® The classic parasol since 1931





Assortment

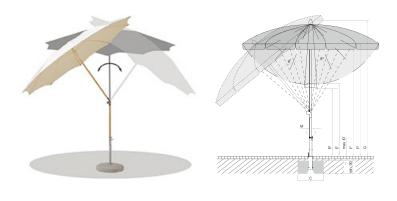
Nominal size	Number of ribs	Order no. without flounce	Order no. with flounce
cm			
Ø 200	10 parts	180 00 200 751	180 00 200 750
Ø 220	10 parts	180 00 220 751	180 00 220 750

Nominal size	Lateral distance	Pole Ø	Area covered	Height closed/ with flounce	Clear headroom/ w flounce	Total height vith	Foundation	Minimum we for base	eightmax. wind speed open perm.
cm	cm	cm	m²	cm	cm	cm	cm	kg	km/h (wind force)
A	AS	М	В	E ¹ /E ²	F¹/F²	G	С		
Ø 200	190	3.0	2.9	135/125	215/200	245	40×40	30	20 (4)
Ø 220	210	3.0	3.6	125/115	210/195	245	40×40	30	20 (4)

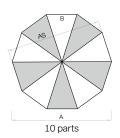
The listed measures represent extrapolated average values that may be slightly different on the product ($\pm\,2\,\%\,\pm\,5\,$ cm).

The measures of the height are determined by the ST ground socket. If one of the offered bases is used, these measures change only slightly. Apart from the steel base minus 5 cm. The max. wind speed limits as per our separate sheet apply only if the parasol canopy is in a horizontal position and if there is a fix ground anchorage. A base with the specified minimum weight is not sufficient.


In the presence of several parasols, the minimum distance between one parasol and another and between parasols and walls shall be 20 cm.



Loose cover max. 10 cm, concrete thickness min. 30 cm (pay attention to frost depth), Guarantee water drainage



	Accessories	Absolutely necessary	Order no.
	Protective cover made of coated, tear-resistant polyester fabric		
1	Protective cover		350 01 609 983
_	Electrical accessories		
2	OSYRION Spot LED battery-powered light, set of 2, with remote control, including charger		350 01 563 000
3	OSYRION Spot LED battery-powered light, set of 4, with remote control, including charger		350 01 563 100
	Fixations		
	Ground sockets		
4	Ground socket ST, hot-dip galvanised steel	Connection tube ST	350 01 205 105
_	Wall consoles		
5	Wall bracket Z, 180 mm, hot-dip galvanised steel	Support tube Z	350 01 205 000
	Bases		
6	Concrete base Z, 30 kg, Ø 47 × 10 cm, light concrete NEW	Support tube Z	350 01 111 016
6	Concrete base Z, 40 kg, Ø 60×8.5 cm, light concrete NEW	Support tube Z	350 01 111 116
	¹Concrete base Z, 40 kg, Ø 60×8.5 cm	Support tube Z	350 01 109 529
7	1/2 Natural granite base Z, 30 kg, 50×33×7 cm, natural stone NEW	Support tube Z	350 01 109 480
8	Steel base Z 40 kg, 58.5×58.5×2 cm, hot-dip galvanised steel NEW	Support tube Z	350 01 100 810
	¹ Steel base Z 40 kg, 58.5×58.5×2 cm, hot-dip galvanised steel	Support tube Z	350 01 100 210
_	Bases with castors		
9	³ Natural granite base Z, 40 kg, 45 × 45 × 8 cm, natural stone, with castors and retractable handle	Support tube Z	350 01 109 465
_	with castors and retractable handle		
	Support tubes/Connection tubes		
10	Support tubes/Connection tubes Support tube Z, Ø 25–33 mm, hot-dip galvanised steel		350 01 200 135
_	Connection tube ST, Ø 25–33mm, hot-dip galvanised steel		350 01 200 133
-11	Some Section (abs S1, 2) 20 Some first our gardinased section		
	Various fixation types		
12	Lawn spike Z, 85×150×350 mm, hot-dip galvanised steel	Support tube Z	350 01 205 400



¹ while stocks last

 $^{^{\}mbox{\tiny 3}}$ only suitable for smooth, joint free surface coverings



01/2024 en - 259 420 01 064 ® by Glatz AG





Frame 10 parts

Pole \varnothing 30 mm

Die-cast zinc gear joint

Ribs made from flexible, break-proof fibreglass

Function: Tiltable to 90° Frame roof: round

Frame colour Swiss ash with a clear varnish

Canopy Fabric Quality 5: polyacrylic, 300 g/m², UV protection > 98 %

Fabric Quality 4: polyester, 250 g/m², UV protection > 98 %

Flounce Available with or without

The material on the version without flounce is reinforced with leather edges

Protective cover Can be ordered as an optional extra



